## How to Lapse a Member in Swim Central

Lapsing member accounts is no longer possible in Swim Central. The reason for this is, the member can maintain a relationship with an entity other than your entity. I.e. they may continue to have a relationship with the State or National body or even ASCTA.

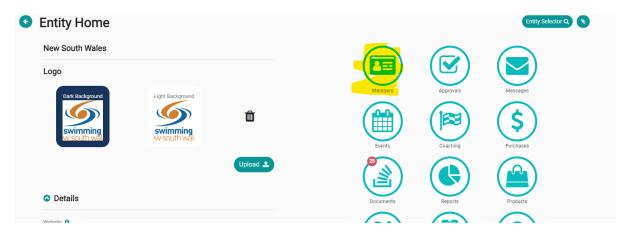
Instead you can force suspend or force expire the direct relationship with your entity and the member only.

<u>Force suspend</u> will suspend the relationship and membership benefits of that package until the toggle is reversed.

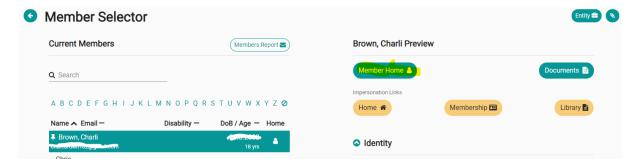
<u>Force expiry</u> will cancel the relationship and all membership benefits with the entity and member permanently. This cannot be reversed. The member will have to repurchase a package to obtain a new relationship with the entity.

Once you have logged into Swim Central, click on 'Entity Management'.

Once on Entity Home- click the Members icon.

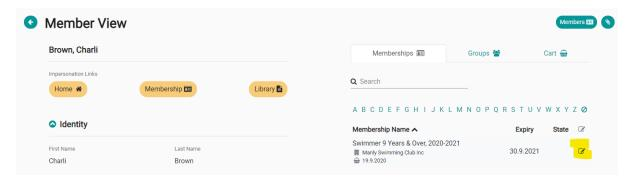


Using the Member Selector, search for the members name. Click on the Members name to access details.



Select 'Member Home' on the right-hand side of the screen.

Select a member package on the right hand side and click edit.



Slide the relevant toggle to 'Force Expiry' or 'Force Suspension'.

## Edit Membership

## Product Name Junior Swimmer Expiry Date 30/09/2019 Is Refunded (read only) Force Expiry Force Suspension